*"This is the peer reviewed version of the following article: [*European journal of heart failure, 2019, 21, (8), pp. 1012-1021]*, which has been published in final form at*

<u>[https://onlinelibrary.wiley.com/doi/full/10.1002/ejhf.1503]</u>. This article may be used for noncommercial purposes in accordance with Wiley Terms and Conditions for Self-Archiving."

Pharmacy-based interdisciplinary intervention for patients with chronic heart failure: results of the PHARM-CHF randomized controlled trial

Martin Schulz^{1,2,3}*[®], Nina Griese-Mammen¹, Stefan D. Anker⁴, Friedrich Koehler⁵, Peter Ihle⁶, Christian Ruckes⁷, Pia M. Schumacher¹, Dietmar Trenk⁸, Michael Böhm⁹, and Ulrich Laufs¹⁰, for the PHARM-CHF Investigators[†]

¹Department of Medicine, ABDA – Federal Union of German Associations of Pharmacists, Berlin, Germany; ²Drug Commission of German Pharmacists (AMK), Berlin, Germany; ³Department of Clinical Pharmacy and Biochemistry, Institute of Pharmacy, Freie Universität Berlin, Berlin, Germany; ⁴Division of Cardiology and Metabolism; Department of Cardiology (CVK), Berlin-Brandenburg Centre for Regenerative Therapies (BCRT); German Centre for Cardiovascular Research (DZHK) Partner Site Berlin, Charité – Universitätsmedizin Berlin, Germany; ⁵Centre for Cardiovascular Telemedicine, Department of Cardiology and Angiology, Charité – Universitätsmedizin Berlin, Germany; ⁶PMV Research Group, Faculty of Medicine and University Hospital Cologne, University of Cologne, Germany; ⁷Interdisciplinary Centre for Clinical Trials (IZKS), University Medical Centre Mainz, Mainz, Germany; ⁸Department of Clinical Pharmacology, University Heart Centre Freiburg-Bad Krozingen, Bad Krozingen, Germany; ⁹Department of Internal Medicine III – Cardiology, Angiology and Intensive Care Medicine, University Hospital of Saarland, Saarland University, Homburg, Germany; and ¹⁰Department of Cardiology, University Hospital, Leipzig University, Leipzig, Germany

Received 29 April 2019; revised 8 May 2019; accepted 12 May 2019; online publish-ahead-of-print 7 June 2019

Aims	Medication non-adherence is frequent and is associated with high morbidity and mortality in patients with chronic heart failure (CHF). We investigated whether an interdisciplinary intervention improves adherence in elderly CHF patients.
Methods and results	The study population (mean age 74 years, 62% male, mean left ventricular ejection fraction 47%, 52% in New York Heart Association class III) consisted of 110 patients randomized into the pharmacy care and 127 into the usual care group. The median follow-up was 2.0 years (interquartile range $1.2-2.7$). The pharmacy care group received a medication review followed by regular dose dispensing and counselling. Control patients received usual care. The primary endpoint was medication adherence as proportion of days covered (PDC) within 365 days for three classes of heart failure medications (beta-blockers, angiotensin-converting enzyme inhibitors or angiotensin receptor blockers, and mineralocorticoid receptor antagonists). The main secondary outcome was the proportion of adherent patients (PDC \geq 80%). The primary safety endpoint was days lost due to unplanned cardiovascular hospitalizations (blindly adjudicated) or death. Pharmacy care compared with usual care resulted in an absolute increase in mean adherence to three heart failure medications for 365 days [adjusted difference 5.7%, 95% confidence interval (CI) 1.6-9.8, $P = 0.007$]. The proportion of patients classified as adherent increased (odds ratio 2.9, 95% CI $1.4-5.9$, P = 0.005). Pharmacy care improved quality of life after 2 years (adjusted difference in Minnesota Living with Heart Failure Questionnaire scores -7.8 points (-14.5 to -1.1 ; $P = 0.02$), compared to usual care. Pharmacy care did not affect the safety endpoints of hospitalizations or deaths.
Conclusion	Pharmacy care safely improved adherence to heart failure medications and quality of life.
Keywords	Chronic heart failure • Medication adherence • Community pharmacy services • Interdisciplinary care • Randomized controlled trial • Pharmacy care

*Corresponding author. Department of Medicine, ABDA – Federal Union of German Associations of Pharmacists, 10117 Berlin, Germany. Tel: +49 30 40004-514, Fax: +49 30 40004-513, Email: m.schulz@abda.de

[†]A list of the PHARM-CHF Investigators is provided in the Appendix.

© 2019 The Authors. *European Journal of Heart Failure* published by John Wiley & Sons Ltd on behalf of European Society of Cardiology. This is an open access article under the terms of the Creative Commons Attribution-NonCommercial License, which permits use, distribution and reproduction in any medium, provided the original work is properly cited and is not used for commercial purposes.

Introduction

Heart failure (HF) is an increasingly prevalent condition, limiting functional capacity associated with impaired quality of life and mortality imposing a high burden on health care systems.¹ Guideline-directed pharmacotherapy decreases morbidity and mortality in patients with HF with reduced ejection fraction. Guidelines recommend the use of diuretics for symptom relief and appropriate management of co-morbidities in patients with HF with preserved or mid-range ejection fraction.² Non-adherence to pharmacotherapy, however, affects 20-50% of all patients, and affects morbidity and mortality in patients with chronic HF (CHF).3-5 Patients with CHF often receive additional drugs for co-morbidities leading to polypharmacy with an increased risk of drug-related problems (DRPs).^{6,7} DRPs are potentially preventable by interdisciplinary advise involving physicians and pharmacists. These efforts appear to be successful when the pharmacist acts as part of a multidisciplinary team.⁸ However, there are no pharmacy-based randomized controlled trials (RCT) aiming to improve medication adherence in elderly CHF patients by structured, regular and long-term patient contacts. HF is associated with impaired quality of life (QoL), but few RCTs have provided evidence with regard to interventions improving QoL.9 PHARM-CHF investigated whether an interdisciplinary intervention consisting of regular contacts with the local pharmacy and weekly dosing aids improves medication adherence and QoL in elderly patients with CHF, and whether it affects hospitalizations and mortality.

Methods

Study design and participants

PHARM-CHF was an investigator-initiated, prospective multicentre, randomized controlled study. The study design has been published previously.¹⁰ In brief, patients aged 60 years and older with CHF defined by HF symptoms, currently treated with a diuretic, and a hospitalization for HF within the last 12 months or increased B-type natriuretic peptide or N-terminal pro-B-type natriuretic peptide concentrations, were recruited by study physicians. After choosing the attending community pharmacy, patients were randomized via a secure web interface tool (www.pharm-chf.de) in a 1:1 ratio to the intervention (pharmacy care) or control group (usual care). The PHARM-CHF trial was conducted according to the principles stated in the current version of the Declaration of Helsinki, International Conference on Harmonization (ICH) Good Clinical Practice (GCP), and to local and national regulations. Documented approvals from independent ethics committees were obtained for all participating centres and written informed consent from all patients. The study is registered with ClinicalTrials.gov, identifier: NCT 01692119.

Study protocol

Details on study visits, data collection, intervention, and standardization were previously described.¹⁰ In brief, the intervention consisted of the following components: first, medication review (Type 2a according to the Pharmaceutical Care Network Europe (PCNE) classification¹¹)

- compilation of the patient's entire medication (based on the physician's medication list, documented drug dispensing in the pharmacy, and patient interview in the pharmacy),
- check for DRPs such as drug interactions and double medications using a standardized check-list, and
- contact with the physician to discuss problems and risks if necessary.

Based on the subsequently consolidated medication plan, the patient received a weekly dosing aid together with a printout of the medication plan. The type of the dosing aid (dosette, pill-box) was at the discretion of the pharmacist and in agreement with the patient. Pharmacy care continued by (bi-)weekly visits to the local pharmacy including:

- updating the medication plan if necessary,
- receiving the supply of medicines in dosing aids filled by the pharmacist for 1 or 2 weeks,
- counselling regarding medication, adherence, potential side effects, signs and symptoms of decompensation,
- measurement of blood pressure and pulse rate,
- in case of newly detected DRP and/or significant changes in vital signs, contact with the physician.

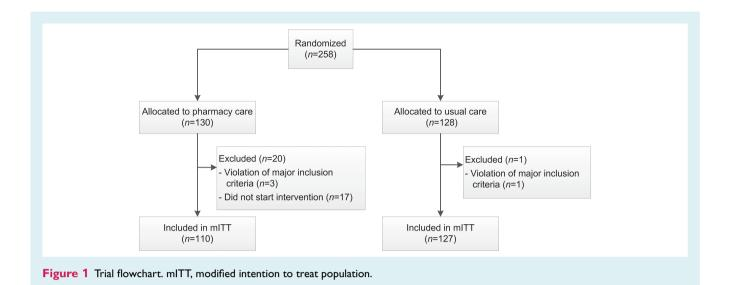
Patients in the usual care group continued to visit pharmacies of their choice to fill prescriptions without further intervention. Usual care mainly consisted of dispensing prescribed medication, including counselling by the pharmacist or pharmacy technician on the safe and appropriate use of the drug. Medication review, measuring blood pressure and pulse rate or providing medication in a weekly dosing aid are neither part of usual care nor reimbursed.

Study endpoints

The primary efficacy endpoint was medication adherence, defined as a significant difference between the pharmacy care and usual care groups using pharmacy claims data during the 365 days following randomization for three HF medication classes [beta-blockers, angiotensin-converting enzyme inhibitors (ACEi) or angiotensin receptor blockers (ARB), and mineralocorticoid receptor antagonists (MRA)] prescribed at baseline. Adherence was calculated using the proportion of days covered (PDC), which is the ratio of number of days in the period covered by a medicine (numerator) to the total number of days in the observation period (denominator).

The main secondary efficacy endpoint was the proportion of patients classified as adherent (mean PDC \geq 80%). We further analysed the PDC for each drug class (beta-blockers, ACEi/ARB, MRA), and the percentages of patients with a PDC \geq 80% for each drug class for the periods of 365 as well as 730 days post-randomization.

Data collection, use of information and calculating the PDC were the same in both groups and for all time-periods analysed. Health insurance companies and data processing centres provided claims data of prescribed drugs, dispensed at community pharmacies. These data included information on the active ingredient(s), the dosage per unit (strength), the package size, and the dispensing date. For all patients, the information on the daily dose documented by the study physician in the electronic case report form was used. Medication



switches, stockpiling, hospital stays, medication fills prior to randomization, and death were considered. To measure baseline adherence, the PDC for the period 183 days before randomization was analysed. In case of inpatient days, the proportion was adjusted by excluding days from both the numerator and denominator assuming that patients did not deplete their medication on their medication supply on those excluded days. If a patient switched medications within a class (including ACEi/ARB), the patient's medication supply was replaced with the new medication supply. If a patient died, all days following the death were censored. Existing medication at randomization and medication dispensed during 14 days after randomization were considered if at least one additional dispensing occurred during the 365-day follow-up. Existing medication at randomization was captured, but only the days during the 365-day follow-up contributed to the final proportion.

Other secondary efficacy endpoints included QoL, depression, and Patient Global Assessment (PGA). QoL was measured by the Minnesota Living with Heart Failure Questionnaire (MLHFQ) at baseline, and after 12 and 24 months. Depression was assessed using the 9-item Patient Health Questionnaire (PHQ-9).¹² Patients were characterized (dichotomized) as non-depressed (< 10 points) and as suspected to currently have depression (\geq 10 points).

The primary composite safety endpoint was days lost due to unplanned cardiovascular hospitalizations (blindly adjudicated) or all-cause death. Secondary safety endpoints were percentage of days lost due to unplanned cardiovascular hospitalizations or death of any cause, all-cause mortality or unplanned cardiovascular hospitalizations as recurrent event, unplanned cardiovascular hospitalizations, unplanned hospitalizations for HF, days lost due to hospitalizations of any cause or death, unplanned all-cause hospitalizations, and all-cause mortality.¹⁰

Sensitivity analyses

Pre-specified subgroup analyses were performed for age, sex, New York Heart Association class, level of illness burden, diabetes, depression, heart rate, HF medication, time between last HF hospitalization and randomization, and QoL as previously defined.¹⁰

Statistical analyses

Assuming a mean PDC before randomization of approximately 70%, a sample size of 176 patients (88 per group) was calculated to detect a 10% [standard deviation (SD) 22%] improvement of the mean PDC between the intervention and the usual care group with a power of 85% and an alpha of 5%.¹⁰

The primary and secondary efficacy and safety analyses were performed as described. Baseline characteristics are summarized as number of patients (%) for categorical variables and as mean (SD) or median [interquartile range (IQR)] for continuous variables. For continuous variables such as the PDC or the MLHFQ score, changes in means of both study groups at 12 and 24 months were compared by ANCOVA models adjusted for the baseline value. Odds ratios (OR) for a PDC \geq 80% between groups were calculated via logistic regression, adjusting for the baseline PDC. All statistical analyses were performed using SAS version 9.4 (SAS Institute, Cary, NC, USA). PDC calculations were performed using Microsoft SQL 2016.

Results

The study was performed at 31 sites (general practitioners, internal medicine specialists, and both office- and hospital-based cardiologists) and 69 community pharmacies in nine different Federal States of Germany.¹⁰ In total, 258 patients were recruited between October 2012 and January 2016, and 130 were randomized to the pharmacy care group and 128 into the usual care group. In this interdisciplinary study, randomization was performed by the physician without involvement of a pharmacist but the intervention was delivered by the pharmacy. Three patients in the pharmacy care and one patient in the usual care group were excluded because of major protocol violations (i.e. patients were not prescribed a diuretic as required).¹⁰ Furthermore, due to the nature of the pharmacy care intervention, we defined the intention to treat (ITT) analyses as those who completed randomization by attending their pharmacy - a modified ITT (mITT). For various reasons, 17 patients randomized into the pharmacy care group by their physician did not present to a participating pharmacy. According to the pre-specified

Table 1 Baseline characteristics of the participants in the PHARM-CHF study

Characteristic	Pharmacy	Usual care
Characteristic	care $(n = 110)$	
Demographics		
Age, years, mean \pm SD	74.1 <u>+</u> 6.8	74.1 <u>+</u> 7.2
Female sex, n (%)	42 (38)	49 (39)
Physical examination, mean \pm SD		
BMI, kg/m ²	29.0 <u>+</u> 5.2	29.2 <u>+</u> 4.9
Systolic blood pressure,	127.1 <u>+</u> 17.0	129.4 <u>+</u> 15.5
mmHg		
Diastolic blood pressure,	76.0 <u>+</u> 10.9	77.3 <u>+</u> 9.9
mmHg		
Heart rate, b.p.m.	73.5 <u>+</u> 13.2	75.8 <u>+</u> 13.8
Heart failure characteristics		
Heart failure aetiology, n (%)		
Ischaemic	65 (59)	61 (48)
Non-ischaemic	36 (33)	49 (39)
Other	9 (8)	17 (13)
LVEF ^a , %, mean \pm SD	47.1 ± 15.1	46.4 <u>+</u> 14.1
(n = 91/104)	07 (05)	
LVEF < 40%, n (%)	27 (25)	31 (24)
LVEF 40–49%, n (%)	40 (36)	49 (39)
LVEF \geq 50%, <i>n</i> (%)	43 (39)	47 (37)
NYHA class, n (%)	7 (1)	
	7 (6)	6 (5)
II	38 (35)	46 (36)
	58 (53)	65 (51)
IV Madiaal kistamu	7 (6)	10 (8)
Medical history Different co-morbidities,	7.4 ± 2.5	6.9 ± 2.2
mean \pm SD	7. 4 <u>+</u> 2.5	0.7 <u>+</u> 2.2
Hypertension, n (%)	107 (97)	124 (98)
CAD, n (%)	80 (73)	85 (67)
Hyperlipidaemia, n (%)	90 (82)	95 (75)
Cardiomyopathy, n (%)	40 (36)	51 (40)
Valvular disease, n (%)	51 (46)	58 (46)
Atrial fibrillation, n (%)	63 (57)	81 (64)
Chronic renal disease, n (%)	50 (45)	45 (35)
Diabetes mellitus, n (%)	58 (53)	67 (53)
Myocardial infarction, n (%)	32 (29)	33 (26)
Stroke/TIA, n (%)	22 (20)	18 (14)
Sleep apnoea, n (%)	15 (14)	11 (9)
Depression, n (%)	18 (16)	19 (15)
COPD, n (%)	32 (29)	33 (26)
Treatments, n (%)		
ICD or CRT [*]	44 (40)	31 (24)
Medication, n (%)		
ACEi/ARB	86 (78)	106 (83)
Beta-blocker	100 (91)	121 (95)
MRA	49 (45)	52 (41)
Diuretic ^b	110 (100)	127 (100)
Loop diuretic	87 (79)	106 (83)
Cardiac glycoside	17 (15)	16 (13)
Lipid-modifying agent	74 (67)	80 (63)
Antithrombotic agent	98 (89)	115 (91)
Antidepressant	6 (5)	14 (11)
-		

Table 1 Continued

Characteristic	Pharmacy care (n = 110)	Usual care (n = 127)
Oral antidiabetic/insulin	35 (32)	39 (31)
No. drug packages, mean \pm SD	8.8 ± 3.0	8.9 <u>+</u> 3.2
No. single doses per day, mean \pm SD	10.7 ± 3.8	11.0±4.3
No. drug intakes per day, median (IQR)	3.0 (2-3)	3.0 (2-3)
Laboratory measurements, mean <u>+</u>	SD	
Serum creatinine, mg/dL	1.37 <u>+</u> 0.51	1.34 <u>+</u> 0.77
eGFR, mL/min	59.6 ± 25.6	62.9 <u>+</u> 24.7
LDL-cholesterol, mg/dL	107.3 <u>+</u> 35.8	110.4 ± 42.3
Blood urea nitrogen ^{**} , mg/dL	60.6 ± 29.5	52.0 ± 23.6
Quality of life (MLHFQ ^c),	39.9 <u>+</u> 19.9	42.5 ± 22.3
mean \pm SD		
Depression (PHQ-9 ^d),	6.2 ± 4.9	7.4 ± 5.6
mean \pm SD		
PHQ-9 score \geq 10, n (%)	25 (23)	35 (28)
Medication adherence (mean	68.1 ± 29.7	68.5 <u>+</u> 27.6
PDC ^e) mean ± SD		
(n = 88/109)		
Patients with mean PDC \geq 80% ^e , n (%)	39 (44)	46 (42)

ACEi, angiotensin-converting enzyme inhibitor; ARB, angiotensin receptor blocker; BMI, body mass index; CAD, coronary artery disease; COPD, chronic obstructive pulmonary disease; CRT, cardiac resynchronization therapy; eGFR, estimated glomerular filtration rate (Cockcroft–Gault formula); ICD, implantable cardioverter-defibrillator; IQR, interquartile range; LDL, low-density lipoprotein; LVEF, left ventricular ejection fraction; MRA, mineralocorticoid receptor antagonist; MLHFQ, Minnesota Living with Heart Failure Questionnaire; NYHA, New York Heart Association; PDC, proportion of days covered; PHQ-9, 9-item Patient Health Questionnaire; QoL, quality of life; SD, standard deviation; TIA, transient ischaemic attack.

*P = 0.01.

 $^{**}P = 0.02.$

^aAccording to available chart data.

^bMRAs were considered as diuretics.

^cMLHFQ total score: 0 = best QoL, 105 = worst QoL.

^dPatients with a score \geq 10 are suspected to currently have depression.

 $^{\rm e}\mbox{Mean PDC}$ for beta-blockers, ACEi/ARB, and MRAs for the 183 days before randomization.

analytical plan in the study protocol,¹⁰ these individuals were not included in the analyses. A comprehensive statistical comparison showed no relevant differences between these individuals compared to the 110 patients included in the pharmacy care cohort of the mITT population (*Figure 1*). Patients in the mITT population had a mean (\pm SD) age of 74.1 \pm 7.0 years (median 75.0, range 60–88) and 62% were male. The median number of drugs used was nine and the mean baseline PDC for three HF medication classes was 68%. Both groups had similar baseline characteristics (*Table 1*). The median follow-up was 2.0 years (IQR 1.2–2.7). Median adherence to the intervention during this time was 96% (IQR 84–100), considering the weeks where medication was dispensed. Patients visited the pharmacies with a median interval of 8.4 days (IQR 8.0–10.3).

			-				
Variable	Days post-randomization	Pharmacy care (n = 90)	Usual care (n = 112)	Intervention effect ^a (95% CI)	Odds ratio ^b (95% CI)	NNT	P-value
Mean PDC (PEP), mean ± SD ^c	365	91.2±11.9	85.5 <u>+</u> 16.6	5.7 (1.6–9.8)	NA	NA	0.007
	730	87.2 ± 15.4	83.5 <u>+</u> 17.7	3.4 (-1.2-8.1)	NA	NA	0.15
Mean PDC ≥ 80%, <i>n</i> (%) ^c	365	77 (86)	76 (68)	NA	2.9 (1.4–5.9)	5.6	0.005
	730	67 (74)	73 (65)	NA	1.5 (0.8-2.8)	11.1	0.22
Beta-blocker ($n = 185$)					, , , , , , , , , , , , , , , , , , ,		
PDC, mean \pm SD	365	92.3 <u>+</u> 13.7	83.6 ± 21.6	8.4 (3.0-13.8)	NA	NA	0.003
	730	88.5 ± 17.9	82.1 ± 22.8	6.1 (0.1–12.2)	NA	NA	<0.05
PDC ≥ 80%, n (%)	365	71 (86)	70 (69)	NA	2.7 (1.3-5.7)	5.9	<0.01
	730	68 (82)	69 (68)	NA	2.2 (1.1-4.6)	7.1	<0.05
ACEi/ARB ($n = 153$)					. ,		
PDC, mean \pm SD	365	90.9 ± 17.4	87.6 ± 18.1	4.7 (-0.8-10.2)	NA	NA	0.09
	730	86.7 ± 20.6	85.0 ± 20.9	2.7 (-3.7-9.0)	NA	NA	0.41
PDC ≥ 80%, n (%)	365	59 (87)	64 (75)	NA	2.9 (1.1-7.5)	8.3	<0.05
	730	52 (76)	59 (69)	NA	1.6 (0.7-3.5)	14.3	0.22
MRA (n = 73)					, , , , , , , , , , , , , , , , , , ,		
PDC, mean \pm SD	365	88.6 ± 16.7	87.1 ± 19.9	-0.04 (-9.2-9.1)	NA	NA	0.99
	730	82.4 ± 21.5	84.5 ± 22.2	-4.1 (-14.8-6.7)	NA	NA	0.45
PDC ≥ 80%, <i>n</i> (%)	365	26 (72)	28 (76)	NA	0.6 (0.2-1.9)	_	0.37
• •	730	22 (61)	27 (73)	NA	0.5 (0.2-1.4)	_	0.16

Table 2 Adherence to heart failure medications between the pharmacy care and usual care groups

ACEi, angiotensin-converting enzyme inhibitor; ARB, angiotensin receptor blocker; MRA, mineralocorticoid receptor antagonist; NA, not applicable; NNT, number needed to treat; PDC, proportion of days covered; PEP, primary efficacy endpoint; SD, standard deviation.

^aANCOVA adjusted for baseline adherence (PDC).

^bLogistic regression adjusted for PDC at baseline.

^cBased on the three groups of heart failure medication classes of interest: beta-blockers, ACEi/ARB, and MRAs; patients with a PDC ≥ 80% are classified as adherent.

For 35 patients [20 (18%) of the pharmacy care and 15 (12%) of the usual care group] we were unable to calculate a PDC. Reasons included criteria to calculate a PDC not fulfilled, withdrawal of informed consent (n = 11), or claims data not provided (n = 4). Compared to the 202 patients for whom a PDC was calculated, these individuals showed no relevant differences (online supplementary Table S1).

Main efficacy outcomes

The data show a significant improvement for the primary endpoint, adherence to three HF medication classes within 365 days, in the pharmacy care compared to the usual care group (mean difference 5.7% [95% confidence interval (CI) 1.6–9.8]; P = 0.007) (*Table 2* and *Figure* 2A). The proportion of patients with a mean PDC \geq 80% increased from 44% to 86% in the pharmacy care and from 42% to 68% in the usual care group, resulting in a 18% points difference [OR 2.9, 95% CI 1.4–5.9, P = 0.005; number needed to treat (NNT) 5.6] (*Table 2* and *Figure* 2B).

Secondary efficacy outcomes

Adherence to three CHF medications within 730 days post-randomization remained higher in the pharmacy care compared to the usual care group, but this difference was not statistically significant (mean difference 3.4%, 95% CI -1.2 to 8.1; P = 0.15) (*Table 2* and *Figure 2A*).

Baseline adjusted adherence to beta-blockers was significantly improved in the pharmacy care compared to the usual care group, both within 365 and 730 days (difference 365 days: 8.4%, 95% Cl 3.0–13.8, P = 0.003; difference 730 days: 6.1%, 95% Cl 0.1–12.2, P < 0.05) (online supplementary *Figure S1*). Within 365 days, the proportion of patients with a PDC \geq 80% were 86% vs. 69%, a difference between the cohorts of 17% points (OR 2.7, 95% Cl 1.3–5.7, P < 0.01; NNT 5.9). Within 730 days, the frequencies were 82% vs. 68%, a difference of 14% points (OR 2.2, 95% Cl 1.1–4.6, P < 0.05; NNT 7.1) (*Table 2* and *Figure 2B*).

For ACEi/ARB there was a non-significantly higher adherence within 365 and 730 days (adjusted difference at 365 days: 4.7%, 95% CI –0.8 to 10.2, P = 0.09). The proportion of patients with a PDC \geq 80% within 365 days was significantly higher in the pharmacy care group (OR 2.9, 95% CI 1.1–7.5], P < 0.05; NNT 8.3) compared to usual care (*Table 2* and *Figure 2B*). Changes in medication adherence for MRA were not significant (*Table 2*).

Sensitivity analyses

In all subgroups examined,¹⁰ the treatment effect for the primary efficacy endpoint was preserved. A consistent improvement in 365-day medication adherence in patients receiving pharmacy care

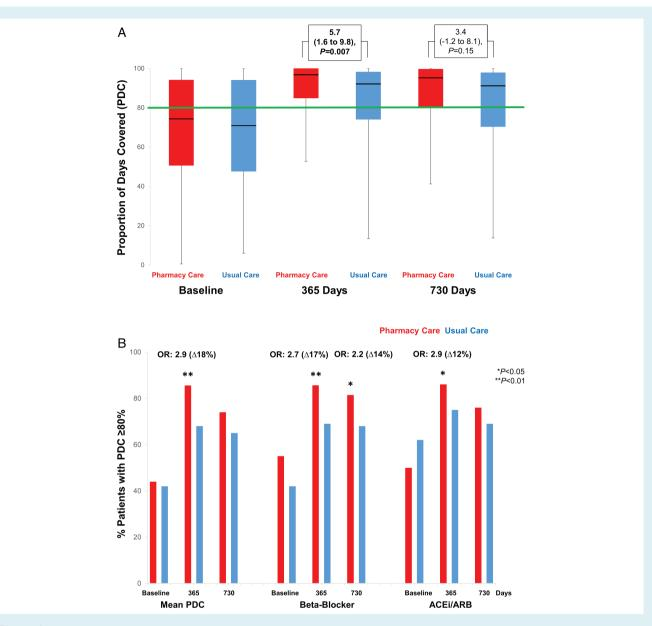


Figure 2 (A) Boxplots of adherence to three heart failure medication classes within 365 days (primary endpoint) and 730 days compared to baseline (183 days prior to randomization). The treatment effects are shown with the 95% confidence intervals. The green horizontal line represents the cut-off for classifying a patient adherent [proportion of days covered (PDC) \geq 80%]. (B) Proportion of adherent patients (PDC \geq 80%) for three heart failure medication classes (mean PDC), and separately for beta-blockers and angiotensin-converting enzyme inhibitors/angiotensin receptor blockers (ACEi/ARB) within 365 and 730 days compared to baseline (183 days prior to randomization). Shown are the odds ratios (OR) and the absolute percentage differences (Δ) between both groups for the significant effects.

when compared with usual care was demonstrated. For all subgroups, there was no significant interaction (*Figure 3*).

Quality of life, depression, Patient Global Assessment

Improvement in QoL was more pronounced in the pharmacy care group after 1 year and was significantly better after 2 years [difference in MLHFQ scores -7.8 points (-14.5 to -1.1), P = 0.02], compared to the usual care group (*Figure 4*).

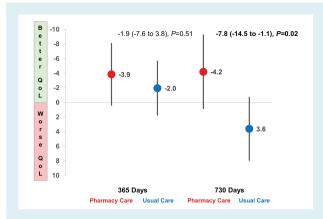
Changes in PHQ-9 and PGA scores were not statistically different between groups at 12 and 24 months compared to baseline.

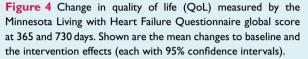
Safety outcomes

During 365 days post-randomization, eight patients in each group died (7% and 6%, respectively). Until the end of the study, 20 (18%) and 27 (21%) patients died in the pharmacy care and usual care groups, respectively. There was no significant difference between the pharmacy care and usual care groups in the days lost due

Subgroups	No. of Usual Care	patients Pharmacy Care		Treatment Effect	Lower 95% Cl		<i>P</i> -value fo interaction
Sex							0.9
Female	49	42	•	5.7	1.7	9.7	
Male	78	68		6.2	3.0	9.3	
Age							0.9
≤ 75 years	67	58	• • • • • • • • • • • • • • • • • • •	6.1	2.7		
> 75 years	60	52	•	5.6	2.0	9.2	
NYHA class							0.3
1/11	52	45	•	8.3	4.4		
III/IV	75	65		4.0	0.8	7.2	
Depression (PHQ-9 score)							0.5
< 10	92	85		6.3			
≥ 10	35	25	•	2.9	-2.1	7.9	
Diabetes mellitus							0.8
yes	67	58	•	5.3			
no	60	52		6.3	2.7	10.0	
HF hospitalization before random.							0.2
< 3 months	57	50	•	2.8	-1.0	6.6	
≥ 3 months	61	55		8.4	4.8	11.9	
No. of drug substances							0.7
≤ 9	76	68		6.5	3.3	9.6	
> 9	51	42		4.9	0.9	9.0	
No. of co-morbidities							0.1
≤7	79	55		9.9	6.5		
> 7	48	55 -	•	1.5	-2.2	5.2	
HF medication (1)							0.4
BB only, no ACEI/ARB or MRA	16	12		10.7	3.2		
ACEI/ARB and BB and no MRA	55	43	•	4.6	0.8	8.4	
HF medication (2)							0.9
ACEI/ARB and BB, no MRA	55	43		4.6	1.0		
ACEI/ARB and BB and MRA	45	37	•	4.6	0.6	8.5	
Pulse							0.3
≤ 75 min ⁻¹	67	63	• • • • • • • • • • • • • • • • • • •	3.8	0.5		
> 75 min ⁻¹	58	39		8.8	4.9	12.6	
Quality of life (MLHFQ score)							0.7
≤ 41	54	60	•	3.9			
> 41	67	45		5.7	2.1	9.3	
LVEF							0.6
< 40%	31	27	•	8.0	3.0	13.0	
≥ 40%	96	83		5.2	2.3	8.0	
		-5.0 -2.5	0.0 2.5 5.0 7.5 10.0 12.5 15.0	17.5 20.0			
		4					

Figure 3 Forest plot of sensitivity analyses for the primary efficacy endpoint. Shown are data of baseline-adjusted changes of the mean proportion of days covered for three heart failure (HF) medication classes, using ANCOVA analyses with each subgroup as a covariate, and treatment and the interaction between treatment and subgroup as covariates. The point estimate and the 95% confidence intervals (CI) are stated for each subgroup. The *P*-values of the interaction term (treatment and subgroups) are presented. ACEI, angiotensin-converting enzyme inhibitor; ARB, angiotensin receptor blocker; BB, beta-blocker; LVEF, left ventricular ejection fraction; MLHFQ, Minnesota Living with Heart Failure Questionnaire; MRA, mineralocorticoid receptor antagonist; NYHA, New York Heart Association; PHQ-9, 9-item Patient Health Questionnaire.





to unplanned cardiovascular hospitalizations or death of any cause in the 365 days following randomization or any other of the morbidity or mortality endpoints. During follow-up until the end of the study, there was a numerically higher number of deaths in the usual care group (Table 3). The Nelson-Aalen plot of time to first event (all-cause death or unplanned cardiovascular hospitalization) during 365 days post-randomization is shown in Figure 5.

Discussion

Poor medication adherence represents a major problem but provides a major opportunity to improve outcomes in patients with HF at the same time. Convincing evidence for effective interventions to improve adherence from prospective, randomized studies is lacking. The PHARM-CHF intervention improved mean adherence to three HF medications combined and the proportion of adherent patients (PDC \geq 80%). The intervention led to a clinically meaningful improvement in QoL and was safe with regard to unplanned cardiovascular hospitalizations or death of any causes. The analysis of all events that occurred until the end of the study showed a slight numerically higher number of deaths in the usual care group.

To our knowledge, PHARM-CHF is the first pharmacy-based RCT in ambulatory care of elderly HF patients investigating the impact of a multifaceted, interdisciplinary intervention. Although the overall intervention effect on the mean PDC across three HF medication classes was less than the assumed 10% for the sample size calculation, patients in the pharmacy care group had a threefold higher likelihood to achieve a PDC \geq 80%, which is a broadly accepted threshold for being classified as adherent, compared to the usual care group. The effects were most pronounced for beta-blockers and to a lesser extent for ACEi/ARB. The number of patients receiving MRAs was too small to show a significant difference.

Several systematic reviews have sought to identify the most effective interventions for improving medication adherence.8,13 Despite differences in methodologies, the main findings have been consistent: only multifaceted and continuous interventions, combining several different elements, have the potential to improve adherence. However, a number of previous studies in cardiovascular patients failed to demonstrate a significant effect on medication adherence. The HeartStrong RCT tested whether a system of medication reminders using financial incentives and social support applied for 12 months delays subsequent vascular events in patients following acute myocardial infarction compared with usual care. Medication adherence (mean PDC for statins, beta-blockers, and antiplatelet agents) was low and did not differ between the control (42%) and intervention cohorts (46%).¹⁴ The two-arm pragmatic cluster-randomized controlled STIC2IT trial enrolled patients with suboptimal hyperlipidaemia, hypertension, or diabetes disease control, who were non-adherent to prescribed medications for these conditions (mean baseline PDC from pharmacy claims data was 57%). A multicomponent intervention using telephone-delivered behavioural interviewing by trained clinical pharmacists, text messaging, pillboxes, and mailed progress reports was compared

Table 3 All-cause deaths and unplanned	cardiovascular	hospitalizations	during 365-day	follow-up and until	end of the
study					

Events	Pharmacy care (n = 110)	Usual care (n = 127)	P-value
365-day follow-up			
All-cause deaths, n (%)	8 (7)	8 (6)	0.77
Unplanned CV hospitalizations, <i>n</i>	47	48	-
Days lost due to unplanned CV hospitalizations and death ^a , mean (95% Cl)	24.8 (10.6-38.9)	16.5 (6.1–26.8)	0.70
Percentage days lost due to unplanned CV hospitalizations and death, mean (95% CI)	6.78 (2.91–10.66)	4.51 (1.67–7.35)	0.70
Until end of the study			
All-cause deaths, n (%)	20 (18)	27 (21)	0.55
Unplanned CV hospitalizations, <i>n</i>	91	93	-
All events (hospitalizations of any cause and deaths), n	253	266	_

iary salety endpo

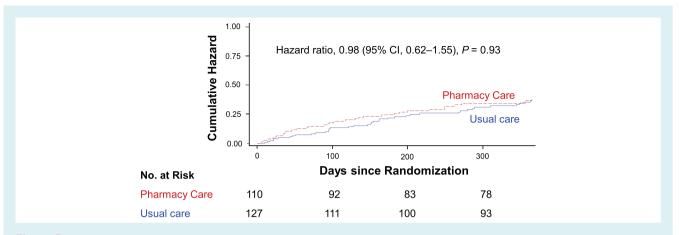


Figure 5 Nelson-Aalen plot for time to first event (all-cause death or unplanned cardiovascular hospitalization) during 365-day follow-up. Cl, confidence interval.

to usual care. The intervention was associated with a 10% increase in adherence, but did not change clinical outcomes.¹⁵

A pharmacist care programme combining education and counselling with the preparation of medicines in time-specific punch cards increased medication adherence to 97% measured by pill count. This improvement was associated with improved blood pressure and lipid values. However, 6 months after randomization, medication adherence decreased to 69% among those patients assigned again to usual care.¹⁶ In accordance with this study, a multifaceted intervention comprising pharmacist interventions, education, interdisciplinary care, and voice messaging increased medication adherence in the year after an acute coronary syndrome with a 15% difference in the proportion of patients with a mean PDC \geq 80%. Mean PDC was 7% higher in the intervention group.¹⁷ Herein, a greater proportion of patients on intervention were adherent to clopidogrel, statins, and ACEi/ARB therapies, but not to beta-blockers. In the HF population included in PHARM-CHF, adherence to beta-blockers was markedly improved, suggesting that clinical trials addressing adherence in specific patient populations are needed.

A 9-month intervention provided by one pharmacist at a single study site improved medication adherence by 11% (measured by electronic monitoring) but was no longer significantly different during the 3 months post-study phase of the trial.¹⁸ These data confirm that poor adherence cannot be persistently 'cured'; it decreases after stopping the interventions to improve adherence, indicating a need for a continuous strategy.

Heart failure patients are often symptomatic and have a poor QoL. Alleviating symptoms and improving well-being is important.² However, very few RCTs have provided evidence with regard to improvements in QoL. A recent systematic review on disease management interventions for HF concluded that clinic-based interventions may result in little or no difference in QoL.¹⁹ In PHARM-CHF, QoL improved in both groups by 12 months with no significant group difference. QoL further improved in the second year in the pharmacy care group while deteriorating in the usual care group. Compared to the generally modest improvement of QoL by other interventions, including device therapy, the 7.8 points change in the MLHFQ global score in favour of pharmacy care is of significant clinical importance.²⁰ This positive effect on QoL in the intervention group probably did not relate to medication adherence only as the control group was likewise adherent at 2 years (PDC \geq 80%). We therefore assume an effect of constant support by study pharmacists and physicians, which may explain the increasing difference to the usual care group over time.

Limitations

The relevant improvement in medication adherence in the usual care group was unexpected and could have affected the difference to the effect of the intervention on the primary efficacy endpoint. By design, patients of the control arm were unknown to the pharmacies, minimizing contamination but at the same time limiting the availability of detailed information. We cannot therefore exclude the possibility of cross over with regard to general awareness, the use of dosing aids and/or physician interventions to optimizing pharmacotherapy in the usual care group. A certain degree of improved monitoring and care of patients during a RCT when compared to 'real-world' usual care is unavoidable. The effect of the intervention on the PDC as a continuous variable is quantitatively smaller than the effect on the proportion of patients with a PDC \geq 80%. The 80% cut-point for PDC is widespread practice and was used because it is associated with improved clinical outcomes for several medications/diseases including HF.^{5,21-23} Unfortunately, we were unable to calculate a PDC for 35 patients. However, these individuals did not differ in any relevant characteristic available and the power to detect a 10% difference in mean adherence was preserved by the remaining number of participants. Notably, this study was not powered to explore the effects on morbidity and mortality.

Conclusion

A pharmacy-based interdisciplinary intervention improved mean adherence to three HF medication classes and the proportion of adherent patients, and led to clinically important improvements in QoL. For these important aims, pharmacy care represents a valuable addition to the comprehensive care for HF patients. Morbidity and mortality effects need to be scrutinized in an adequately powered RCT.

Supplementary Information

Additional supporting information may be found online in the Supporting Information section at the end of the article.

Figure S1. Boxplots of adherence to beta-blockers within 365 days and 730 days compared to baseline (183 days prior to randomization). The treatment effects are shown with the 95% confidence intervals. The green horizontal line represents the cut-off for classifying a patient adherent (proportion of days covered \geq 80%).

Table S1. Characteristics of participants with or without calcula-tion of proportion of days covered.

Acknowledgements

We are grateful to all study physicians, in particular Volker Rettig-Ewen (Merzig) and Jörg Michalski (Heusweiler-Holz), to all pharmacists, study nurses, and staff at the investigative sites and especially to all patients involved.

Funding

This work was supported by ABDA – Federal Union of German Associations of Pharmacists, Berlin; Apotheker-Foundation Westphalia-Lippe, Münster; Chamber of Pharmacists North Rhine, Düsseldorf; Lesmüller Foundation, Munich, and Foundation Pharmaceutical Care Berlin, Germany. The funders had no role in the design and conduct of the study; collection, management, analysis, and interpretation of the data; preparation, review, or approval of the manuscript, and decision to submit the manuscript for publication.

Conflict of interest: none declared.

Appendix

PHARM-CHF Investigators: Lea Botermann, Katrin Krueger, Nicole Krügerke, Judith Mantzke, Natalie Parrau, Dorothea Strauch (Berlin), Angelika Wachter (Homburg/Saar), Kati Fikenzer (Leipzig), Ingrid Schubert (Cologne), Charlotte Kloft (Berlin).

Clinical Event Committee: Stephan von Haehling (Göttingen, Chair), Heinrich Bechtold (Crailsheim), Sabine Genth-Zotz (Mainz), Markus Haass (Mannheim), Rolf Wachter (Leipzig).

References

- Ziaeian B, Fonarow GC. Epidemiology and aetiology of heart failure. Nat Rev Cardiol 2016;13:368–378.
- 2. Ponikowski P, Voors AA, Anker SD, Bueno H, Cleland JG, Coats AJS, Falk V, González-Juanatey JR, Harjola VP, Jankowska EA, Jessup M, Linde C, Nihoy-annopoulos P, Parissis JT, Pieske B, Riley JP, Rosano GM, Ruilope LM, Ruschitzka F, Rutten FH, van der Meer P. 2016 ESC guidelines for the diagnosis and treatment of acute and chronic heart failure: The Task Force for the diagnosis is and treatment of acute and chronic heart failure of the European Society of Cardiology (ESC). Developed with the special contribution of the Heart Failure Association (HFA) of the ESC. Eur J Heart Fail 2016;18:891–975.

- Laufs U, Rettig-Ewen V, Böhm M. Strategies to improve drug adherence. Eur Heart J 2011;32:264–268.
- Fitzgerald AA, Powers JD, Ho PM, Maddox TM, Peterson PN, Allen LA, Masoudi FA, Magid DJ, Havranek EP. Impact of medication nonadherence on hospitalizations and mortality in heart failure. J Card Fail 2011;17:664–669.
- Roblek T, Deticek A, Leskovar B, Suskovic S, Horvat M, Belic A, Mrhar A, Lainscak M. Clinical-pharmacist intervention reduces clinically relevant drug-drug interactions in patients with heart failure: a randomized, double-blind, controlled trial. Int J Cardiol 2015;203:647–652.
- Ewen S, Baumgarten T, Rettig-Ewen V, Mahfoud F, Griese-Mammen N, Schulz M, Böhm M, Laufs U. Analyses of drugs stored at home by elderly patients with chronic heart failure. *Clin Res Cardiol* 2015;**104**:320–327.
- Molloy GJ, O'Carroll RE, Witham MD, McMurdo ME. Interventions to enhance adherence to medications in patients with heart failure: a systematic review. *Circ Heart Fail* 2012;5:126–133.
- Gallagher AM, Lucas R, Cowie MR. Assessing health-related quality of life in heart failure patients attending an outpatient clinic: a pragmatic approach. ESC Heart Fail 2019;6:3–9.
- Laufs U, Griese-Mammen N, Krueger K, Wachter A, Anker SD, Koehler F, Rettig-Ewen V, Botermann L, Strauch D, Trenk D, Böhm M, Schulz M. PHARMacy-based interdisciplinary program for patients with chronic heart failure (PHARM-CHF): rationale and design of a randomized controlled trial, and results of the pilot study. *Eur J Heart Fail* 2018;20:1350–1359.
- Griese-Mammen N, Hersberger KE, Messerli M, Leikola S, Horvat N, van Mil JW, Kos M. PCNE definition of medication review: reaching agreement. Int J Clin Pharm 2018;40:1199–1208.
- Kroenke K, Spitzer RL, Williams J. The PHQ-9: validity of a brief depression severity measure. J Gen Intern Med 2001;16:606-613.
- Nieuwlaat R, Wilczynski N, Navarro T, Hobson N, Jeffery R, Keepanasseril A, Agoritsas T, Mistry N, Iorio A, Jack S, Sivaramalingam B, Iserman E, Mustafa RA, Jedraszewski D, Cotoi C, Haynes RB. Interventions for enhancing medication adherence. *Cochrane Database Syst Rev* 2014:CD000011.
- Volpp KG, Troxel AB, Mehta SJ, Norton L, Zhu J, Lim R, Wang W, Marcus N, Terwiesch C, Caldarella K, Levin T, Relish M, Negin N, Smith-McLallen A, Snyder R, Spettell CM, Drachman B, Kolansky D, Asch DA. Effect of electronic reminders, financial incentives, and social support on outcomes after myocardial infarction: the HeartStrong randomized clinical trial. JAMA Intern Med 2017;177:1093-1101.
- 15. Choudhry NK, Isaac T, Lauffenburger JC, Gopalakrishnan C, Lee M, Vachon A, Iliadis TL, Hollands W, Elman S, Kraft JM, Naseem S, Doheny S, Lee J, Barberio J, Patel L, Khan NF, Gagne JJ, Jackevicius CA, Fischer MA, Solomon DH, Sequist TD. Effect of a remotely delivered tailored multicomponent approach to enhance medication taking for patients with hyperlipidemia, hypertension, and diabetes: the STIC2IT cluster randomized clinical trial. JAMA Intern Med 2018;**178**:1182-1189.
- Lee JK, Grace KA, Taylor AJ. Effect of a pharmacy care program on medication adherence and persistence, blood pressure, and low-density lipoprotein cholesterol: a randomized controlled trial. JAMA 2006;296:2563-2571.
- Ho PM, Lambert-Kerzner A, Carey EP, Fahdi IE, Bryson CL, Melnyk SD, Bosworth HB, Radcliff T, Davis R, Mun H, Weaver J, Barnett C, Barón A, Giacco D, Eric J. Multifaceted intervention to improve medication adherence and secondary prevention measures after acute coronary syndrome hospital discharge: a randomized clinical trial. JAMA Intern Med 2014;174: 186–193.
- Murray MD, Young J, Hoke S, Tu W, Weiner M, Morrow D, Stroupe KT, Wu J, Clark D, Smith F, Gradus-Pizlo I, Weinberger M, Brater DC. Pharmacist intervention to improve medication adherence in heart failure: a randomized trial. *Ann Intern Med* 2007;**146**:714–725.
- Takeda A, Martin N, Taylor RS, Taylor SJ. Disease management interventions for heart failure. *Cochrane Database Syst Rev* 2019:CD002752.
- Ferreira JP, Zannad F. Patient-reported and morbidity-mortality endpoints: can one have the best of both worlds? *Eur J Heart Fail* 2019;21:71–73.
- Sattler EL, Lee JS, Perri M. Medication (re)fill adherence measures derived from pharmacy claims data in older Americans: a review of the literature. *Drugs Aging* 2013;30:383-399.
- Krueger K, Griese-Mammen N, Schubert I, Kieble M, Botermann L, Laufs U, Kloft C, Schulz M. In search of a standard when analyzing medication adherence in patients with heart failure using claims data: a systematic review. *Heart Fail Rev* 2018;23:63-71.
- Wu JR, Moser DK, De J, Marla J, Rayens MK, Chung ML, Riegel B, Lennie TA. Defining an evidence-based cutpoint for medication adherence in heart failure. *Am Heart J* 2009;157:285-291.

Supplementary files

Schulz M et al.

Pharmacy-based interdisciplinary intervention for patients with chronic heart failure:

results of the PHARM-CHF randomized controlled trial

 Table S1
 Characteristics of participants with or without PDC calculation

Figure S1Boxplots of adherence to beta-blockers within 365 days and 730 days compared to
baseline (183 days prior randomization). The treatment effects are shown with the
95% confidence intervals. The green horizontal line represents the cut-off for
classifying a patient adherent (PDC \geq 80%).

Table S1	Characteristics of participants with or without PDC calculation
----------	---

Chamataviatia	With PDC	Without PDC	P-valu
Characteristic	(<i>n</i> =202)	(<i>n</i> =35)	
Demographics			
Age, mean \pm SD, years	73.9 ± 7.0	75.5 ± 6.8	0.20
Female sex, n (%)	78 (39%)	13 (37%)	0.87
Physical examination, mean \pm SD			
BMI, kg/m ²	29.2 ± 5.0	28.9 ± 5.1	0.75
Systolic blood pressure, mm Hg	128.6 ± 16.8	127.0 ± 12.2	0.52
Diastolic blood pressure, mm Hg	76.5 ± 10.0	77.7 ± 12.4	0.61
Heart rate, min ⁻¹	74.7 ± 13.5	74.8 ± 13.8	0.97
Heart failure characteristics			
Heart failure aetiology, n (%)			0.72
Ischemic	107 (53%)	19 (54%)	
Non-ischemic	74 (37%)	11 (31%)	
Other	21 (10%)	5 (14%)	
LVEF, mean ± SD, %	46.9 ± 14.6	45.4 ± 14.4	0.62
LVEF <40%, n (%)	50 (25%)	8 (23%)	
LVEF 40–49%, n (%)	71 (35%)	18 (51%)	0.15
LVEF ≥50%, n (%)	81 (40%)	9 (26%)	
NYHA, functional class, n (%)			
I/II	82 (41%)	15 (43%)	0.90
III/IV	120 (59%)	20 (57%)	0.80
Time since last hospitalization for heart failure, mean \pm SD, years	0.36 ± 0.83	0.23 ± 0.51	0.21
Medical history			
Different co-morbidities, mean \pm SD	7.0 ± 2.3	7.6 ± 2.5	0.16
Hypertension, n (%)	196 (97%)	35 (100%)	0.31
CAD, n (%)	139 (69%)	26 (74%)	0.52
Hyperlipidaemia, n (%)	160 (79%)	25 (71%)	0.31
Cardiomyopathy, n (%)	76 (38%)	15 (43%)	0.56
Valvular disease, n (%)	92 (46%)	17 (49%)	0.74
Atrial fibrillation, n (%)	119 (59%)	25 (71%)	0.16
Chronic renal disease, n (%)	77 (38%)	18 (51%)	0.14
Diabetes mellitus, n (%)	108 (53%)	17 (49%)	0.59
Myocardial infarction, n (%)	49 (24%)	16 (46%)	0.009
Stroke/TIA, n (%)	31 (15%)	9 (26%)	0.13

Sleep apnea, n (%)	22 (11%)	4 (11%)	0.93
Depression, n (%)	31 (15%)	6 (17%)	0.79
COPD, n (%)	54 (27%)	11 (31%)	0.57
Treatments			
ICD or CRT, n (%)	65 (32%)	10 (29%)	0.67
Medication, n (%)			
ACEi/ARB	168 (83%)	26 (74%)	0.21
Beta-blocker	194 (96%)	27 (77%)	<0.0001
MRA	88 (44%)	13 (37%)	0.48
Diuretic	202 (100%)	35 (100%)	
No. drug packages, mean \pm SD	8.7 ± 3.0	9.5 ± 3.2	0.22
No. drug substances, mean \pm SD	9.2 ± 3.2	9.8 ± 3.3	0.36
No. single doses/day, mean \pm SD	10.9 ± 4.0	11.0 ± 4.5	0.86
No. drug intakes/day, mean \pm SD	2.9 ± 0.7	2.8 ± 0.7	0.87
Laboratory measurements, mean \pm SD			
Potassium, mmol/L	4.42 ± 0.68	4.41 ± 0.59	0.89
Serum creatinine, mg/dL	1.33 ± 0.65	1.44 ± 0.72	0.44
eGFR, mL/min	62.0 ± 24.8	57.3 ± 27.1	0.34
LDL-cholesterol, mg/dL	110.3 ± 39.8	100.5 ± 35.6	0.17
Blood urea nitrogen, mg/dL	55.8 ± 27.2	56.6 ± 23.9	0.86
Quality of life (MLHFQ score), mean ± SD	40.5 ± 21.0	46.0 ± 22.6	0.20
Depression (PHQ-9 score), mean \pm SD	6.8 ± 5.2	7.6 ± 6.0	0.44

ACEi, angiotensin-converting enzyme inhibitor; ARB, angiotensin receptor blocker; BMI, body mass index; BUN, blood urea nitrogen; CAD, coronary artery disease; COPD, chronic obstructive pulmonary disease; CRT, cardiac resynchronization therapy; eGFR, estimated glomerular filtration rate; HF, heart failure; ICD, implantable cardioverter-defibrillator; LDL, low-density lipoprotein; LVEF, left ventricular ejection fraction; MLHFQ, Minnesota Living with Heart Failure Questionnaire; MRA, mineralocorticoid receptor antagonists; NYHA, New York Heart Association (functional class); PDC, percentage of days covered; PHQ-9, 9-Item Patient Health Questionnaire; SD, standard deviation; TIA, transient ischemic attack.

Figure S1Boxplots of adherence to beta-blockers within 365 days and 730 days compared to
baseline (183 days prior randomization). The treatment effects are shown with the
95% confidence intervals. The green horizontal line represents the cut-off for
classifying a patient adherent (PDC $\geq 80\%$).

